### FINANCIAL REPORT FOR THE INLAND WATERWAYS TRUST FUND

## Inland Waterways Users Board Meeting No. 102


Mr. Mark R. Pointon Inland Waterways Users Board For USACE Headquarters April 11, 2024

INTERTIDISES CONCRETE

"The views, opinions and findings contained in this report are those of the authors(s) and should not be construed as an official Department of the Army position, policy or decision, unless so designated by other official documentation."



- MANTENANCE BOUNDEND





110-010,EAR SO THE EARLE BLUKHEADE CAN BE USED FOR LOCKS & DAM

> PRESTRESSED-CONCRET 176/NHON-GROEP

NOTE: FAMITER GATE NOT SHOWN

0.079400



### FY 2024 Status of Inland Waterways Trust Fund 31 March 2024



	U.S. Treasury	USACE
Revenue Collected to Date		
FY 2024 Beginning Balance:	\$264,859,417	\$0
FY 2024 Fuel Tax Revenue:	\$45,526,000	\$0
FY 2024 Interest:	\$7,841,001	\$0
Total Balance + Revenues	\$318,226,418	\$0
	¢000	
USACE HQ IWTF (8861) to U.S. Treasury	\$000	\$0
U.S. Treasury to USACE HQ IWTF (8861)	\$000	\$0
Estimated Existing USACE IWTF Budget Authority awaiting Obligation	~\$71,500,000	~\$71,500,000
Total Transfers	\$000	\$0
FY 2024 Balance	\$318,226,418	\$0
FY 2024 Available Balance	~\$246,726,418	~\$71,500,000

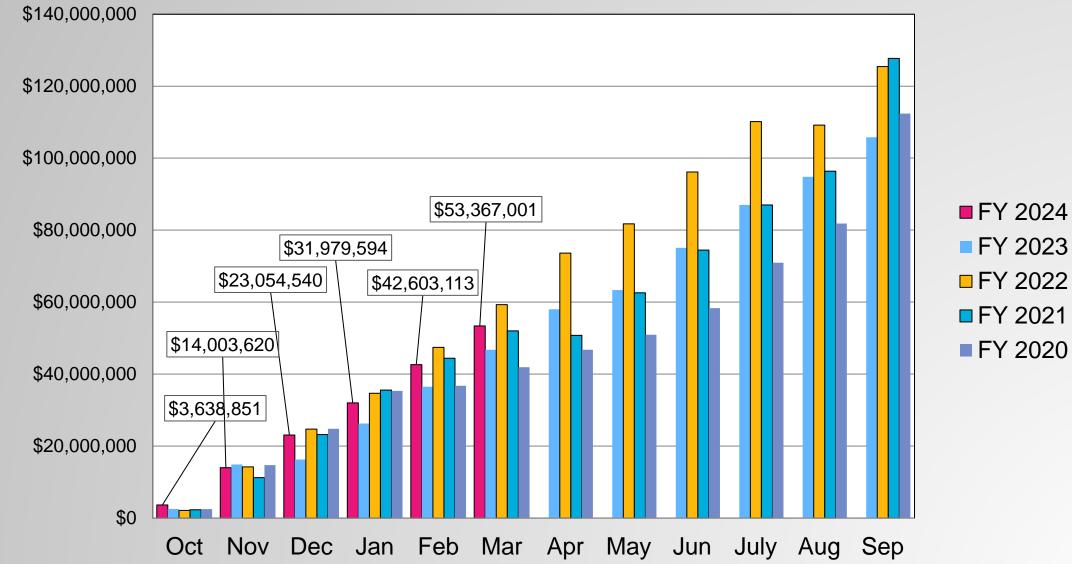
Source: IWTF statements from Dept. of Treasury, Bureau of Public Debt.

\*\*Amount includes adjustment made by Bureau of Fiscal Service to bring appropriated estimates to actual taxes received.



#### **INLAND WATERWAYS TRUST FUND REVENUE (Fuel Tax & Interest)**

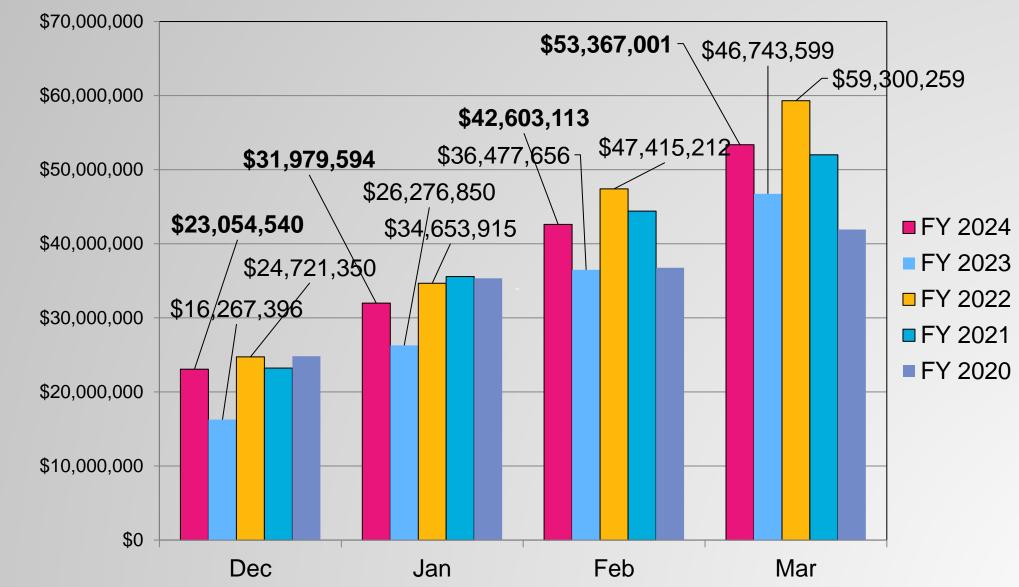
**U.S. ARMY** 





#### **INLAND WATERWAYS TRUST FUND REVENUE (Fuel Tax & Interest)**









# IWTF Projects – President's Budget and

### **Work Plan Total Allocations**

Project	Funding Item	<u>FY 2018</u>	<u>FY 2019</u>	<u>FY 2020</u>	<u>FY 2021</u>	<u>FY 2022</u>	<u>FY 2023</u>	<u>FY 2024</u>
Lower Mon	President's Bud	\$0	\$0	\$111,000,000	\$0	\$0	\$0	\$0
	Total allocation	<sup>3</sup> \$98,000,000	<sup>6</sup> \$89,000,000	\$111,000,000	\$0	\$0	\$0	\$41,000,000
Kentucky L&D	President's Bud	\$0	\$0	\$0	\$0	\$0	\$0	\$0
	Total allocation	<sup>3</sup> \$39,500,000	<sup>6</sup> \$43,600,000	<sup>7</sup> \$61,060,000	<sup>8</sup> \$110,100,000	\$0	\$0	\$0
Chick L&D	President's Bud	\$0	\$0	\$0	\$0	\$0	\$39,300,000	\$0
	Total allocation	<sup>3</sup> \$76,500,000	<sup>6</sup> \$89,700,000	<sup>7</sup> \$101,200,000	<sup>8</sup> \$191,000,000	\$0	<sup>10</sup> \$0	\$236,800,000
LaGrange	President's Bud	\$0	\$0	\$0	\$0	\$0	\$0	\$0
	Total allocation	<sup>3,4</sup> \$10,099,998	<sup>6</sup> \$57,500,000	\$0	\$0	\$0	\$0	\$0
Upper Ohio/	President's Bud	\$0	\$0	\$0	\$0	\$0	\$0	\$0
Montgomery	Total allocation	\$0	\$0	\$0	<sup>8</sup> \$22,000,000	<sup>9</sup> \$12,800,000	\$0	\$0
Upper Miss/	President's Bud	\$0	\$0	\$0	\$0	\$0	\$0	\$0
NESP	Total allocation	\$0	\$0	\$0	\$0	<sup>9</sup> \$39,279,000	<sup>10</sup> \$49,300,000	\$75,000,000
MKARNS	President's Bud	\$0	\$0	\$0	\$0	\$0	\$0	\$0
12' Deepening	Total allocation	\$0	\$0	\$0	\$0	\$0	<sup>10</sup> \$10,000,000	\$0
MKARNS/	President's Bud	\$0	\$0	\$0	\$0	\$149,000,000	\$0	\$0
Three Rivers	Total allocation	\$0	\$0	\$0	\$0	\$149,000,000	\$0	\$103,170,000

See Footnotes below in Notes. The cost sharing varies per project and by year, based on legislation; the current cost sharing is 65% Fed and 35% IWTF per WRDAs 2020/2022.



## FY 24 UNOBLIGATED BALANCES



	Unobligated Balance (\$000) as	
IWTF Project	of 31 March 2024	MSC
Chickamauga Lock & Dam	\$32,256.1	LRD
Kentucky Lock Addition	\$539.8	LRD
Monongahela River L&Ds 2-3-4	\$8,830.8	LRD
MKARNS Three Rivers, AR	\$4,360.6	SWD
MKARNS 12-foot Deepening	\$3,327.7	SWD
Olmsted Locks & Dam	\$4,646.2	LRD
Upper Miss River-IL Waterway NESP	\$4,038.9	MVD
Upper Ohio River (Montgomery, Emsworth,	\$13,210.6	LRD
Dashields)		
Illinois Waterway LaGrange Lock (old MR)	\$0.0	MVD
Mississippi River L&D #27 (old MR)	\$240.7	MVD
TOTAL=	\$71,451.4	



# QUESTIONS

